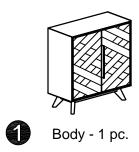
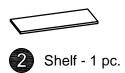
UTTERMOST

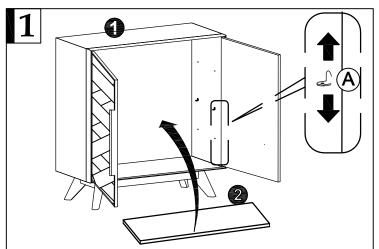
ASSEMBLY INSTRUCTION FOR ITEM # 50137



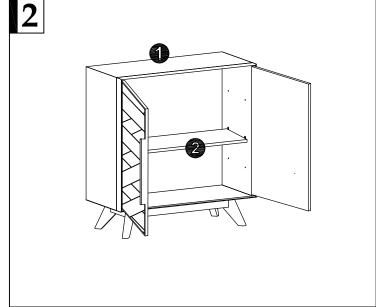




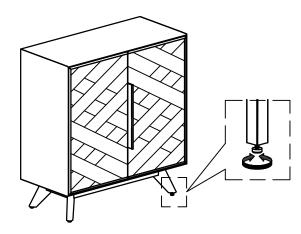
Shelf Support - 4 pcs.



NOTE: Install 2 shelf Supports (A) on the right body panel, then put the shelf (No.2) on these installed shelf supports. Slighty lift up the left part of shelf (No.2) then installed another 2 shelf supports on to the left body panel below the shelf (No.2).



3



Assembly is completed